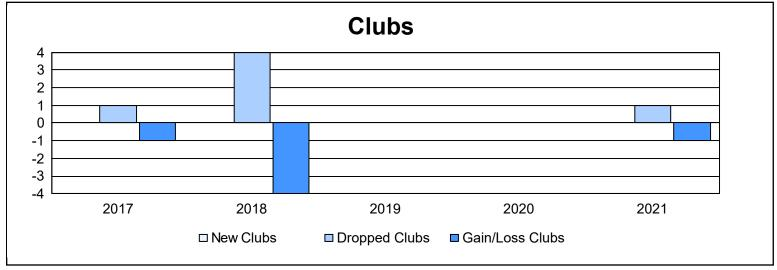
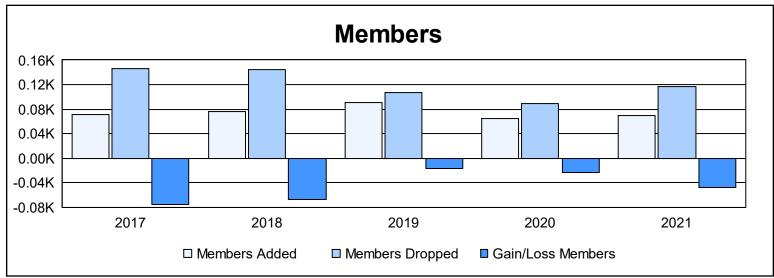
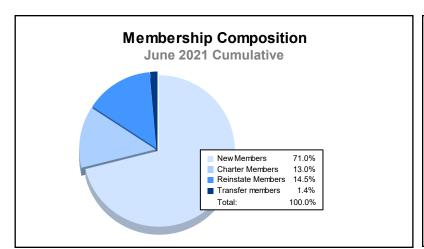
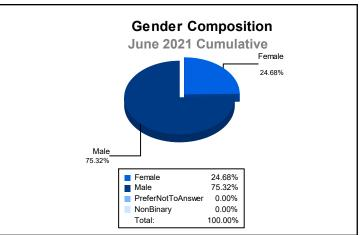
District 5M 13 As of June 2021 Cumulative

Year	New Clubs	Dropped Clubs	Gain/ Loss Clubs	New Members	Charter Members	Reinstate Members	Transfer Members	Total Member Added	Total Members Dropped	Gain/ Loss Members
2016-2017	0	1	-1	64	0	1	6	71	146	-75
2017-2018	0	4	-4	63	0	3	10	76	144	-68
2018-2019	0	0	0	75	1	5	9	90	107	-17
2019-2020	0	0	0	59	0	2	4	65	89	-24
2020-2021	0	1	-1	49	9	10	1	69	117	-48
Average	0	1	-1	62	2	4	6	74	121	-46









MBR0065 Page 2 of 2 2/5/2022 4:56:46AM